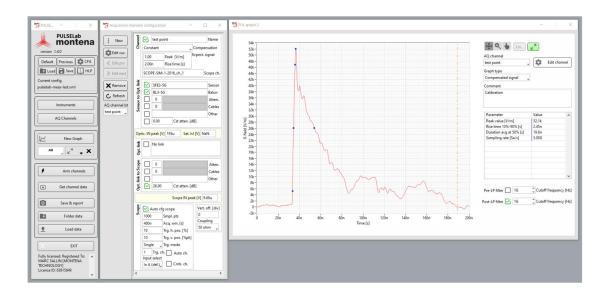
PULSELab Pulse measurement software

PULSELab is a software application designed for the measurement of electromagnetic field, current and voltage pulses. PULSELab has been especially developed to help test operators during complex EMP or HPEM immunity tests. PULSELab enables, however, a wider range of applications in the pulse measurement domains.

PULSELab controls the oscilloscope, collects measured data, and processes the data for display and automatic report generation.



PULSELab improves the measurement accuracy by considering the transfer function of all devices used in the measurement chain (sensor, balun, attenuators, cables, fiber-optic links, etc.) and compensates the signals received by the oscilloscope to display the measured value in its own units. The correction factor of each component can be either a constant value or a frequency dependent transfer function.

The measured pulses are displayed with their main characteristics, such as the peak amplitude, rise-time, fall-time, full-width half-maximum (FWMH) and the peak derivative.

The operator has the possibility to easily generate reports and include test information such as EUT name, test date, operator name, location, comments, etc.

Models and numbers of supported oscilloscopes

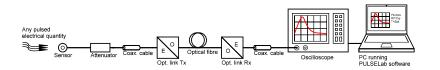
PULSELab can control multiple oscilloscopes simultaneously. The software application is compatible with most of the popular recent models of scopes. Contact montena for the latest compatibility list.

🗼 montena

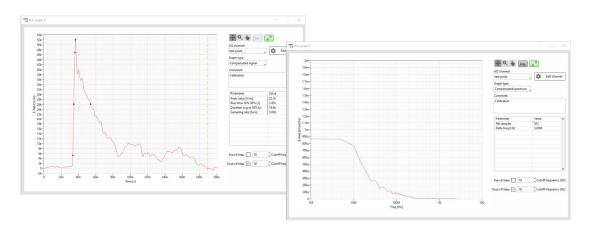
All needed oscilloscope settings to measure the pulse waveform (vertical and horizontal ranges, trigger levels, number of points, time window, etc.) can be set from the PULSELab application software. Nevertheless, the operator has the possibility to manually set these parameters on the oscilloscope, and PULSELab will read them back from the scope.

Data correction/compensation

PULSELab combines the transfer function of each element of the measurement chain with the FFT of the oscilloscope raw data.



The result is then converted back to the time domain by inverse fast Fourier transform (IFFT). Raw and compensated data can be displayed in both, time and frequency domains, and exported to a text file.



The transfer functions of all montena pulse measurement devices (sensors, baluns, fiber-optic links, ...etc) are preconfigured. The user can create and edit additional components. A more straightforward compensation approach (using constant factor and time-domain integration) can be used too.

Time delay compensation

When measuring fast pulses at different locations, with different cable or fibre optic lengths, the measurement will be time-shifted because of the pulse propagation time and of the delays induced by cables, fibre optics and electronics. The operator has the possibility to synchronise the display of each channel, based on the pulse peak or other pulse parameters.

Interface to MOL500T / MOL2000T

Montena MOL500T and MOL2000T are broadband fiber-optic link systems with variable remote-controlled transmission gain. PULSELab interfaces with the fiber-optic link(s), read and set the transmission

montena

gain(s) to avoid saturations and ensure the best usage of the dynamic range of the measurement devices.

Save and recall measurement setup's

The configuration and setup of the measurement channels, including the fiber-optic links (MOL) and the oscilloscopes configurations can be saved as setup files and reloaded.

| SPECIFICATIONS | |
|--|--|
| Туре | PULSELab software application |
| Computer hardware requirements | 1 x USB port and 1x LAN port |
| | Screen resolution of at least 1920 x 1080 |
| Computer software requirements | PC with Microsoft Windows 10 or 11 |
| Number of channels | There is no limitation of the number of measurement channels and of the number of connected oscilloscopes. Only the communication speed and data processing time may somehow limit the scalability. |
| Supported sensors | Current pulses with current probes / current transformers Current pulses with Rogowski coils Voltage pulses with voltage probes Voltage fast pulses with V-Dot sensors Electromagnetic field pulses with B-Dot and D-Dot sensors Etc. |
| Preconfigured devices responses | Montena B-dot free-space and ground plane field sensors Montena D-dot free-space and ground plane field sensors Prodyn B-24, B-90 field sensors Montena baluns (used with free space field sensors) Montena V-dot high voltage dividers Magnelab current transformers Pearson current monitor 3025 Montena MOL fibre optic transmission links Montena ITR passive integrators Montena semi-rigid coaxial cable assemblies Other devices and transfer functions can be added by the user. |
| Available pulse measurement parameters | [Time domain] [Frequency domain] Peak value Max Rise time x% - y% Number of samples Duration at z% Delta freq Max pulse derivative Freq @ max Peak on graph Etc. Peak rate of rise Root action Rectified total impulse Time @ peak Sampling rate Number of samples Durate of samples Delta t |
| Compatible oscilloscopes | Teledyne Lecroy Wave Series Tektronix MDO MSO DPO 2000 3000 4000 Series, MSO5X Series, 7000 Series Rohde & Schwarz RTO1000 RTO2000 RTO6 RTE1000 RTM3000 MXO4 Series Keysight 2000 3000 4000 X-Series, 90000 Series If an oscilloscope series is not listed, please contact montena. |

Licences and ordering information

PULSELab licences are lifetime fixed licences. One licence per computer is required. The licence activation is semi-automatic during the software installation.

| TYPE | DESCRIPTION |
|----------|--|
| PULSELab | Pulse measurement and processing software application, Lifetime license for installation on one PC. |